







## LASER

Laserowy wskaźnik do profesjonalnego ustawiania współpłaszczyznowości kół w napędach pasowych

### Variants

	Index	Attributes	Availability	Price
	LASER-POINTER-II		Low	Product prices will become visible after signing in.
	LASER.SHIM44X1,00		Out of stock	Product prices will become visible after signing in.
	LASER.SHIM44X2,00		Out of stock	Product prices will become visible after signing in.
	LASER-TRUMMY2		Out of stock	Product prices will become visible after signing in.